# SHORT REPORT

# Multidrug use positively correlates with high-risk prescriptions in the Japanese elderly: a longitudinal study

Sayaka Arai<sup>1,2</sup>, Takahiro Ishikawa<sup>2,3,4\*</sup>, Hisaya Kato<sup>2,3,4</sup>, Masaya Koshizaka<sup>3,4</sup>, Yoshio Maezawa<sup>3,4</sup>, Takako Nakamura<sup>1</sup>, Takaaki Suzuki<sup>1</sup>, Koutaro Yokote<sup>2,3,4</sup> and Itsuko Ishii<sup>1</sup>

# Abstract

**Background:** There is a lack of evidence that multidrug use triggers adverse events. Therefore, the main purpose of this study was to clarify the relationship between the total number of drugs and number of high-risk prescriptions administered to Japanese elderly patients.

**Methods:** Using hospital electronic medical records (EMR), we evaluated the prescriptions of outpatients aged 65 years or older. We defined prescriptions of potentially inappropriate medications (PIMs) and overlapping prescription of drugs with the same mechanism of action (DSAs) as high-risk prescriptions. We analyzed the relationship among total number of drugs and high-risk prescriptions. In addition, we performed a secondary research to determine whether the hospitalization rate and concomitant medication contents differ depending on the high-risk prescriptions.

**Results:** Data for 13,630 outpatients were analyzed. A significant positive correlation between the numbers of total drugs and PIMs was found. The prescription frequency of individual PIMs rose as the total number of prescription drugs increased. The odds ratio (OR) of overlapping DSAs was significantly higher in patients using 5 or more drugs. In addition, there were significantly more prescriptions of laxatives among patients with overlapping prescriptions of anticholinergic drugs. The use of almost all PIMs was not an independent risk factor for hospitalization; instead, the number of PIMs was an independent risk factor for hospitalization [OR 1.18 (95% CI, 1.12–1.26)].

**Conclusions:** The number of PIMs and overlapping DSAs were high in patients receiving multidrug treatment. To avoid adverse events and hospitalization, it might be useful to review prescriptions and consider the number of PIMs and overlapping DSAs.

Keywords: Elderly, Hospitalization, Polypharmacy, Potentially inappropriate medications

# Background

Multidrug use, often termed "polypharmacy," has negative consequences [1, 2]. However, there is a lack of evidence that multidrug use triggers adverse events. Some reports suggested a relationship between the number of drugs and lower rate of adherence [3], risk of potential drug-drug

\* Correspondence: tak.ishikawa.vla@chiba-u.jp

<sup>3</sup>Endocrinology, Hematology and Gerontology, Chiba University Graduate School of Medicine, Chiba, Japan

Full list of author information is available at the end of the article

© The Author(s). 2019 **Open Access** This article is distributed under the terms of the Creative Commons Attribution 4.0 International License (http://creativecommons.org/licenses/by/4.0/), which permits unrestricted use, distribution, and reproduction in any medium, provided you give appropriate credit to the original author(s) and the source, provide a link to the Creative Commons license, and indicate if changes were made. The Creative Commons Public Domain Dedication waiver (http://creativecommons.org/publicdomain/zero/1.0/) applies to the data made available in this article, unless otherwise stated.

negativepotentially inappropriate medications (PIMs).videncePIMs pose a high risk of adverse events in the elderly

and should be avoided. Two sets of criteria for PIMs, the Beers criteria [5] and the Screening Tool of Older Persons' Prescriptions (STOPP) [6, 7], are used globally. In Japan, the "Screening Tool for Older Persons' Appropriate Prescriptions for Japanese (STOPP-J) [8]" is used. The use of drugs related to the Beers or STOPP criteria and the consequent under-prescribing of medications were reported to be frequent in patients receiving multidrug treatment [9–11]; similar reports were also published in

interactions [4], and inappropriate prescriptions, such as





# **Open Access**

<sup>&</sup>lt;sup>2</sup>Geriatric Medical Center, Chiba University Hospital, 1-8-1 Inohana, Chuo-ku, Chiba City, Chiba 260-8677, Japan

Japan [12, 13]. We hypothesize that adverse events tend to occur in patients receiving multidrug treatment because of high-risk prescriptions. However, to date, a detailed analysis from this perspective has not been performed.

This study aimed to clarify the relationship between total number of drugs and high-risk prescriptions administered to Japanese elderly patients, and to clarify whether hospitalization rate and concomitant medication differ based on high-risk prescriptions used by these patients.

# Methods

# Survey method and subjects

This survey was conducted at Chiba University Hospital, which has 37 clinical departments conducting consultations for an estimated 2500 outpatients/day. Using the electronic medical records (EMR) system at this hospital, we surveyed prescriptions for outpatients aged  $\geq$ 65 years who were presented at this hospital between October–December 2016 and prescribed at least one regular medication. All regular medications except for as-needed medications, injections, and topical drugs were analyzed.

# Examination of prescriptions and hospitalization

We extracted 21 categories from the list of drugs that should be prescribed with special caution in the STOPP-J; these were defined as PIMs. In the STOPP-J, eight categories had limited disease and patient background, which were excluded from PIMs because it was impossible to extract their data from the EMR using our method.

To find overlapping of drugs with the same mechanism of action (DSAs), we surveyed drugs with anticholinergic effects (39 drugs) and benzodiazepine receptor agonists (22 drugs). DSAs include drugs with different medical

Tab	le 1	Patient	Charac	teristics
lab	le 1	Patient	Charac	teristics

effects. Because constipation is a typical adverse event of anticholinergic action, we considered that laxative prescription may be an indicator for the occurrence of adverse events.

We defined prescriptions of PIMs and overlapping prescription of DSAs as high-risk prescriptions. We examined the relationship between the number of drugs and high-risk prescriptions. We also investigated the number of hospitalizations that occurred for one year following the prescription survey (January to December 2017).

## Statistical analysis

To compare the median values of PIMs, the Mann-Whitney U test was performed following the Kruskal-Wallis test. Correlation between the total number of prescribed drugs and number of PIMs was obtained using the Spearman's rank correlation coefficient. For the prescription status of PIMs and overlapping DSAs, we performed a  $\chi^2$  test or Fisher's exact test, as appropriate. Logistic regression analysis was performed on the prescription of PIMs and the effect of the number of PIMs on hospital admission. All analyses were carried out using IBM SPSS Statics ver. 23 (IBM Corp., Armonk, NY). Significance was set to 5%, and correction for multiple comparisons was conducted using the Bonferroni method.

# Results

Patient characteristics are shown in Table 1. A total of 11,241 elderly outpatients received at least one regular medication. As the total number of drugs increased, the prescription frequency of PIMs also increased (Table 2). For 17 of the 21 PIM categories, prescription frequency was significantly higher in the 5–9-drugs group than in the 1–4-drugs group. It was similar in the 10 or more-

Characteristics	All categories	1–4 drugs	5–9 drugs	≥10 drugs
	n = 11,241	n = 7723	n = 2802	n = 716
	(% or range)	(% or range)	(% or range)	(% or range)
Sex				
Male	5653 (50.3)	3765 (48.8)	1430 (51.0)	393 (54.9)
Female	5588 (49.7)	3958 (51.2)	1372 (49.0)	323 (45.1)
Median age (years)	73 (65–100)	73 (65–98)	73 (65–95)	73 (65–100)
Age group				
65–74 years	6444 (57.3)	4384 (56.8)	1646 (58.7)	414 (57.8)
≥ 75 years	4797 (42.7)	3339 (43.2)	1156 (41.3)	302 (42.2)
Median number of prescribed drugs	3 (1–25)	2 (1–4)	6 (5–9)	11 (10–25)
Median number of consultation departments <sup>†</sup>	1 (1–6)	1 (1-3)	1 (1-5)	2 (1–6)

+The Mann-Whitney U test was used after the Kruskal-Wallis test to compare the differences among groups. Correction by the Bonferroni method was performed, and p < .017 was considered statistically significant. In the comparison of medians between the 1–4-drugs and 5–9-drugs groups, the 1–4-drugs and 10 or more-drugs groups, and the 5–9-drugs and 10 or more-drugs groups, each p value was < .001

PIMs	All	1–4	5–9	≥ 10	p values		
(Drug class or generic names)	categories <i>n</i> = 11,241	drugs	drugs n = 2802 (%)	drugs n = 716 (%)	1-4 vs	1–4 vs	5–9 vs
	11 = 11,241	n = 7723 (%)			5–9 drugs	≥10 drugs	≥10 drugs
Benzodiazepine derivatives	770	280 (3.6)	330 (11.8)	160 (22.3)	< .001 <sup>+**</sup>	< .001 <sup>+**</sup>	< .001 <sup>+**</sup>
Non-benzodiazepine hypnotics	380	149 (1.9)	166 (5.9)	65 (9.1)	< .001 <sup>+**</sup>	< .001 <sup>+**</sup>	.002 <sup>†***</sup>
Tricyclic antidepressants	45	20 (0.3)	15 (0.5)	10 (1.4)	.035 <sup>‡</sup>	< .001 <sup>‡***</sup>	.022 <sup>‡</sup>
Sulpiride	24	7 (0.1)	10 (0.4)	7 (1.0)	.005 <sup>‡*</sup>	< .001 <sup>‡***</sup>	.061 <sup>‡</sup>
Antiparkinsonian drugs (anticholinergic drugs)	35	16 (0.2)	18 (0.6)	1 (0.1)	.001**	NA	.150 <sup>‡</sup>
Combined therapy with multiple	270	42 (0.5)	123 (4.4)	105 (14.7)	< .001 <sup>+**</sup>	< .001 <sup>+**</sup>	< .001 <sup>+**</sup>
antithrombotic drugs							
(antiplatelet drugs, anticoagulants)							
Digoxin (> 0.125 mg/day)	6	0 (0.0)	3 (0.1)	3 (0.4)	.019 <sup>‡</sup>	< .001 <sup>‡***</sup>	.103 <sup>‡</sup>
Loop diuretics	596	84 (1.1)	299 (10.7)	213 (29.7)	< .001 <sup>+**</sup>	< .001 <sup>+**</sup>	< .001 <sup>+**</sup>
Aldosterone antagonists	409	93 (1.2)	186 (6.6)	130 (18.2)	< .001 <sup>+**</sup>	< .001 <sup>+**</sup>	< .001 <sup>+**</sup>
a1-Receptor blockers	105	27 (0.3)	40 (1.4)	38 (5.3)	< .001 <sup>+**</sup>	< .001 <sup>+**</sup>	< .001 <sup>+**</sup>
(nonselective for receptor subtypes)							
H <sub>1</sub> receptor antagonists	49	20 (0.3)	19 (0.7)	10 (1.4)	.003 <sup>‡*</sup>	< .001 <sup>‡***</sup>	.065‡
(first generation)							
H <sub>2</sub> receptor antagonists	647	234 (3.0)	301 (10.7)	112 (15.6)	< .001 <sup>+**</sup>	< .001 <sup>+**</sup>	< .001 <sup>+**</sup>
Antiemetic drugs	126	35 (0.5)	68 (2.4)	23 (3.2)	< .001 <sup>‡***</sup>	< .001 <sup>‡***</sup>	< .001 <sup>‡***</sup>
Sulfonylureas	173	26 (0.3)	107 (3.8)	40 (5.6)	< .001 <sup>+**</sup>	< .001 <sup>+**</sup>	.035 <sup>+</sup>
Biguanides	291	68 (0.9)	163 (5.8)	60 (8.4)	< .001 <sup>+**</sup>	< .001 <sup>+**</sup>	.012 <sup>†*</sup>
Thiazolidine derivatives	89	24 (0.3)	45 (1.6)	20 (2.8)	< .001 <sup>‡***</sup>	< .001 <sup>‡***</sup>	.043 <sup>‡</sup>
α-Glucosidase inhibitors	212	46 (0.6)	101 (3.6)	65 (9.1)	< .001 <sup>+**</sup>	< .001 <sup>+**</sup>	< .001 <sup>+**</sup>
SGLT2 inhibitors	40	9 (0.1)	25 (0.9)	6 (0.8)	< .001 <sup>‡***</sup>	.001 <sup>‡***</sup>	NA
Oxybutynin (oral)	3	2 (0.0)	1 (0.0)	0 (0.0)	NA	NA	NA
Muscarinic receptor antagonists	139	71 (0.9)	39 (1.4)	29 (4.1)	.035 <sup>+</sup>	< .001 <sup>+**</sup>	< .001 <sup>+**</sup>
NSAIDs	836	344 (4.5)	341 (12.2)	151 (21.1)	< .001 <sup>+**</sup>	< .001 <sup>+**</sup>	< .001 <sup>+**</sup>

Table 2 Prevalence of drugs that should be prescribed with special caution

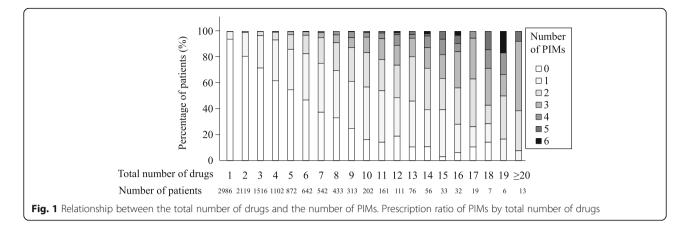
The target PIMs are "drugs to be prescribed with special caution" to the elderly according to the Medications for the Elderly Guidelines 2015, or drugs that can be extracted from the electronic medical records (EMR) even if the target population is limited. Sliding-scale insulin was excluded because it could not be extracted from the EMR.<sup>†</sup> The  $\chi^2$  test or <sup>†</sup>Fisher's exact test was used to compare the differences between each group. Correction with the Bonferroni method was performed, and p < .017 (p < .025 for antiparkinsonian drugs and SGLT2 inhibitors) was considered significant. \*p < .017 (p < .025); \*\*p < .003 (p < .005). NA, not applicable

drugs group, compared to the 1–4-drugs group. A significant correlation was found between the number of PIMs and total number of prescribed drugs ((Fig. 1, Spearman's r = 0.529, p < .001). The median number of PIMs was 0, 1, and 2 in the 1–4-, 5–9-, and 10 or more-drugs groups (p < .001 in each case), respectively.

Percentage of overlapping prescription of anticholinergics or benzodiazepine receptor agonists in the 5–9-drugs group was higher than in the 1–4-drugs group (Fig. 2). No significant difference in overlapping prescription for anticholinergics or benzodiazepine receptor agonists was found between the 5–9-drugs and 10 or more-drugs groups. Patients receiving overlapping prescriptions for anticholinergic drugs received significantly more prescriptions for laxatives [OR 2.44 (95% CI, 1.30–4.61)]. In the year following the prescription survey, 1900 (16.9%) patients in the study were hospitalized (Table 3). We identified loop diuretics and nonsteroidal anti-in-flammatory drugs (NSAIDs) as independent risk factors for hospitalization [OR 1.73 (95% CI, 1.38–2.16) and 1.29 (95% CI, 1.08–1.54), respectively]. The number of PIMs was an independent risk for hospitalization [OR 1.18 (95% CI, 1.12–1.26), p < .001], but not the use of PIMs other than loop diuretics and NSAIDs.

# Discussion

This study showed that increases in the total number of drugs prescribed for outpatients were associated with the prescribing of more PIMs and more overlapping DSA. Previous reports on prescriptions for the elderly in

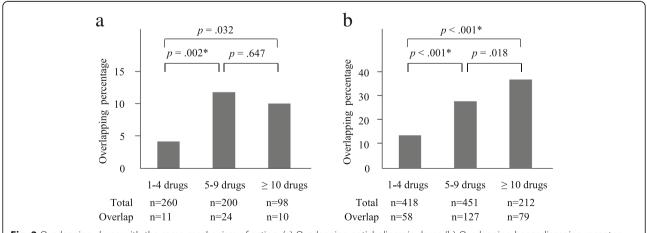


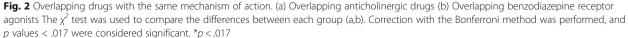
Japan are limited. As this survey obtained similar results to those of other countries, increased PIMs due to multidrug use may be a common issue across countries. Presently, little information exists on the status of the prescription issuance of PIMs in the STOPP-J. Therefore, our findings may be useful for future medical care of the elderly in Japan.

Our findings showed that overlapping DSAs increased remarkably in the 5–9-drugs group compared to that in the 1–4-drugs group. We found many cases where laxatives were prescribed for patients receiving overlapping drugs with anticholinergic effects, suggesting that druginduced constipation increased owing to the overlapping of drugs with anticholinergic effects. The proportion of overlapping DSAs was markedly higher in the 5–9-drugs group than in the 1–4-drugs group without significant difference. Kojima et al. reported that falling and other drug-related adverse events increase in elderly patients concurrently using more than 5 or 6 drugs [14, 15], and our results may explain one of these events.

We also found that the number of PIMs was an independent risk factor for hospitalization, but the use of PIMs except for loop diuretics and NSAIDs was not. The presence or absence of PIMs was reported to affect hospitalization [16, 17], and a high number of hospitalizations was indicated in patients using specific drugs, such as loop diuretics and NSAIDs [18, 19]. It was reported that the use of loop diuretics is more likely to lead to cardiac death and re-hospitalization, even after correction for differences in background factors, including the severity of heart failure [20]. Reports showed that the use of NSAIDs is the most common cause of drug adverse events in elderly people, and that the use of NSAIDs has increased [21]. We think that these reports support our results. However, all hospitalizations in our study were not the results of drug adverse events; thus, future studies are warranted.

To date, there are several reports that multidrug use is associated with adverse events and hospitalization [2, 14, 15, 22]. However, the mechanisms by which multidrug use increases these risks remain unknown. In addition,





	Number of patients	Adjusted <sup>†</sup> OR (95% CI)	p value
	hospitalized/Total (%)		<del>XX</del>
Age		0.99 (0.98–0.99)	.001**
Sex			***
Male	1113/5653 (19.7)	1.56 (1.40–1.72)	< .001***
Female	787/5588 (14.1)		
Total number of drugs		1.06 (1.03–1.08)	< .001***
Number of medical departments		1.43 (1.29–1.59)	< .001***
Benzodiazepine derivatives	142/770 (18.4)	0.90 (0.74–1.10)	0.314
Non-benzodiazepine hypnotics	78/380 (20.5)	1.11 (0.85–1.45)	0.439
Tricyclic antidepressants	9/45 (20.0)	1.09 (0.51–2.35)	0.821
Sulpiride	2/24 (8.3)	0.36 (0.81–1.58)	0.173
Antiparkinsonian drugs	4/35 (11.4)	0.64 (0.22–1.84)	0.409
(anticholinergic drugs)			
Combined therapy with multiple antithrombotic drugs	80/270 (29.7)	1.26 (0.94–1.69)	0.116
(antiplatelet drugs, anticoagulants)			
Digoxin (> 0.125 mg/day)	1/6 (16.7)	0.27 (0.30-2.48)	0.249
Loop diuretics	198/596 (33.2)	1.73 (1.38–2.16)	< .001***
Alderostone antagonists	123/409 (30.1)	1.24 (0.95–1.61)	0.108
a1-Receptor blockers	20/105 (19.0)	0.74 (0.44-1.24)	0.25
nonselective for receptor subtypes			
H₁ receptor antagonists	11/49 (22.4)	0.98 (0.49–1.98)	0.965
(first generation)			
H <sub>2</sub> receptor antagonists	107/647 (16.5)	0.80 (0.64–0.99)	.044*
Antiemetic drugs	34/126 (27.0)	1.45 (0.96–2.19)	0.079
Sulfonylureas	27/173 (15.6)	0.71 (0.45-1.12)	0.14
Biguanides	49/291 (16.8)	0.82 (0.58–1.17)	0.274
Thiazolidine derivatives	10/89 (11.2)	0.53 (0.27-1.08)	0.079
a-Glucosidase inhibitors	45/212 (21.2)	1.04 (0.72-1.50)	0.847
SGLT2 inhibitors	4/40 (10.0)	0.48 (0.17–1.42)	0.185
Muscarinic receptor antagonists	18/139 (12.9)	0.58 (0.35–0.96)	0.036
Oxybutynin (oral)	0/3 (0)	NA	
NSAIDs	197/836 (23.5)	1.29 (1.08–1.54)	.006**

Table 3 Results of multi	ole logistic- regressior	n analysis of PIMs-related ri	isk factors that can	affect hospitalization

<sup>†</sup>Adjusted for age, sex, number of medical departments, and use of other PIMs. The odds ratio (OR) was calculated using logistic regression analysis. p < .05 was considered statistically significant. <sup>\*</sup>p < .05; <sup>\*\*\*</sup>p < .01; <sup>\*\*\*\*</sup>p < .001. NA, not applicable

as mentioned above, PIMs affect adverse events and hospitalization. Our results clearly showed that multidrug use was correlated with increased high-risk prescriptions, i.e., the number of PIMs and overlapping DSAs. This result may be linked to increased risk of adverse events and hospitalization due to multidrug use. It was also reported that reviewing a patient's prescription reduces the risk of re-hospitalization of the patient [23]. Therefore, reviewing high-risk prescriptions might prevent adverse events and hospitalization.

Our study had several limitations. First, our study analyzed only the drugs prescribed in our hospital. Therefore, it is possible that the results of this survey underestimated the actual state of prescription issuance. The total number of prescribed drugs was lower than that reported in other studies in Japan [12, 24]. Second, we did not examine any prescription changes during the study period. Third, we were unable to include hospitalization that occurred in other hospitals. In addition, our method could not be used to analyze, indepth, the backgrounds of the hospitalized patients. There are several reports showing the relationship between multidrug use and frailty, decreased activities of daily living, decreased renal function, and worsening of nutritional status [24]. More knowledge can be obtained by identifying these conditions and conducting detailed analysis.

Multidrug use is often considered inappropriate under any circumstances. A more nuanced view holds that a combination of more drugs than necessary should be defined as "polypharmacy," for distinction from appropriate multidrug combinations [25]. Our results may contribute to elucidate multidrug combinations that should be avoided.

# Conclusion

This study revealed that the number of PIMs and overlapping DSAs were higher in patients receiving multidrug treatment, and that the number of PIMs was an independent risk factor for hospitalization. Reviewing prescriptions and considering the number of PIMs and overlapping DSAs may reduce adverse events and hospitalization.

#### Abbreviations

DSAs: Drugs with the same mechanism of action; EMR: Electronic medical records;; NSAIDs: Nonsteroidal anti-inflammatory drugs; OR: odds ratio; PIMs: Potentially inappropriate medications; STOPP: Screening Tool of Older Persons' Prescriptions; STOPP-J: Screening Tool for Older Persons' Appropriate Prescriptions for Japanese

#### Acknowledgments

The prescription data was obtained from the planning information department of Chiba University Hospital. We would like to thank Editage (http://www.editage.jp) for English language editing.

#### Authors' contributions

SA designed the study, analyzed and interpreted the data, and wrote the initial draft of the manuscript TI and HK contributed to analysis and interpretation of data and were involved in the important revision process of the manuscript YM, TN and TS contributed to analysis of data and critically reviewed the manuscript. M.K. verified the analytical methods KY and II supervised the project. All authors discussed the results and contributed to the final manuscript.

#### Funding

This study was supported in part by JSPS KAKENHI Grant Number 18H00428 and AMED under Grant Number JP18dk0207027h0003.

#### Availability of data and materials

All data analyzed in this study are included in this published article.

#### Ethics approval and consent to participate

This research was conducted with approval from the Chiba University Graduate School of Medical Research Institute Ethics Review Committee (approval number 3090). Informed consent was formally waived by the Medical Research Institute Ethics Review Committee as data were collected from medical records and patients were not contacted. However, due to Japanese Ethical Guidelines, we displayed a poster in the waiting room of the hospital that consisted of the information regarding the collection and use of data for this study, and guaranteed the protection of personal information.

## Consent for publication

Not applicable.

## **Competing interests**

The authors declare that they have no competing interests.

#### Author details

<sup>1</sup>Pharmacy of Chiba University Hospital, Chiba, Japan. <sup>2</sup>Geriatric Medical Center, Chiba University Hospital, 1-8-1 Inohana, Chuo-ku, Chiba City, Chiba 260-8677, Japan. <sup>3</sup>Endocrinology, Hematology and Gerontology, Chiba University Graduate School of Medicine, Chiba, Japan. <sup>4</sup>Department of Diabetes, Metabolism and Endocrinology, Chiba University Hospital, Chiba, Japan.

#### Received: 23 April 2019 Accepted: 29 July 2019 Published online: 02 September 2019

#### References

- Bourgeois FT, Shannon MW, Valim C, Mandl KD. Adverse drug events in the outpatient setting: an 11-year national analysis. Pharmacoepidemiol Drug Saf. 2010;19:901–10.
- Saedder EA, Lisby M, Nielsen LP, Bonnerup DK, Brock B. Number of drugs most frequently found to be independent risk factors for serious adverse reactions: a systematic literature review. Br J Clin Pharmacol. 2015;80:808–17.
- Stoehr GP, Lu SY, Lavery L, Bilt JV, Saxton JA, Chang CC, et al. Factors associated with adherence to medication regimens in older primary care patients: the Steel Valley seniors survey. Am J Geriatr Pharmacother. 2008;6:255–63.
- Castilho ECD, Reis AMM, Borges TL, Siqueira LDC, Miasso AI. Potential drugdrug interactions and polypharmacy in institutionalized elderly patients in a public hospital in Brazil. J Psychiatr Ment Health Nurs. 2018;25:3–13.
- American Geriatric Society. Beers criteria update expert panel. American geriatric society 2015 update beers criteria for potentially inappropriate medication use in older adults. J Am Geriatr Soc. 2015;63:2227–46.
- Gallagher P, Ryan C, Byrne S, Kennedy J, O'Mahony D. STOPP (screening tool of older Person's prescriptions) and START (screening tool to alert doctors to right treatment). Consensus validation. Int J Clin Pharmacol Ther. 2008;46:72–83.
- O'Mahony D, O'Sullivan D, Byrne S, O'Connor MN, Ryan C, Gallagher P. STOPP/START criteria for potentially inappropriate prescribing in older people: Version2. Age Ageing. 2015;44:213–8.
- Kojima T, Mizukami K, Tomita M, Arai H, Ohrui T, Eto M, et al. Screening tool for older persons' appropriate prescriptions for Japanese: report of the Japan geriatrics society working group on "guidelines for medical treatment and its safety in the elderly". Geriatr Gerontol Int. 2016;16:983–1001.
- Steinman MA, Landefeld CS, Rosenthal GE, Berthenthal D, Sen S, Kaboli PJ. Polypharmacy and prescribing quality in older people. J Am Geriatr Soc. 2006;54:1516–23.
- Tommelein E, Mehuys E, Petrovic M, Somers A, Colin P, Boussery K. Potentially inappropriate prescribing in community-dwelling older people across Europe: a systematic literature review. Eur J Clin Pharmacol. 2015;71: 1415–27.
- Kuijpers MA, van Marum RJ, Egberts AC, Jansen PA, OLDY (OLd people Drugs & dYsregulations) Study Group. Relationship between polypharmacy and underprescribing. Br J Clin Pharmacol. 2008;65:130–3.
- Hamano J, Tokuda Y. Inappropriate prescribing among elderly home care patients in Japan: prevalence and risk factors. J Prim Care Community Health. 2014;5:90–6.
- Ogura F, Kimura T, Uda A, Toda A, Akazawa Y, Yamamoto K, et al. Pharmaceutical intervention to manage polypharmacy in elderly patients based on STOPP criteria. Iryouyakugaku. 2016;42:78–86.
- 14. Kojima T, Akishita T, Kameyama Y, et al. High risk of adverse drug reactions in elderly patients taking six or more drugs: analysis of inpatient database. Geriatr Gerontol Int. 2012;12:761–2.
- Kojima T, Akishita M, Nakamura T, Yamaguchi K, Yamamoto H, Eto M, et al. Association of polypharmacy with fall risk among geriatric outpatients. Geriatr Gerontol Int. 2011;11:438–44.
- Lau DT, Kasper JD, Potter DE, Lyles A, Bennett RG. Hospitalization and death associated with potentially inappropriate medication prescriptions among elderly nursing home residents. Arch Intern Med. 2005;165:68–74.
- Endres HG, Kaufmann-Kolle P, Steeb V, Bauer E, Böttner C, Thürmann P. Association between potentially inappropriate medication (PIM) use and risk of hospitalization in older adults: an observational study based on routine data comparing PIM use with use of PIM alternatives. PLoS One. 2016;11: e0146811. https://doi.org/10.1371/journal.pone.0146811.
- Wauters M, Elseviers M, Vaes B, Degryse J, Vander Stichele R, Christiaens T, et al. Mortality, hospitalisation, institutionalisation in community-dwelling oldest old: the impact of medication. Arch Gerontol Geriatr. 2016;65:9–16.

- Price SD, Holman CD, Sanfilippo FM, Emery JD. Association between potentially inppropriate medications from the beers criteria and the risk of unplanned hospitalization in elderly patients. Ann Pharmacother. 2014;48:6–16.
- Hamaguchi S, Kinugawa S, Tsuchihashi-Makaya M, et al. Loop diuretic use at discharge is associated with adverse outcomes in hospitalized patients with heart failure: a report from the Japanese cardiac registry of heart failure in cardiology (JCARE-CARD). Circ J. 2012;76:1920–7.
- Cooper JW. Adverse drug reaction-related hospitalizations of nursing facility patients: a 4-year study. South Med J. 1999;92:485–90.
- Marcum ZA, Amuan ME, Hanlon JT, Aspinall SL, Handler SM, Ruby CM, et al. Prevalence of unplanned hospitalizations caused by adverse drug reactions in older veterans. J Am Geriatr Soc. 2012;60:34–41.
- Ravn-Nielsen LV, Duckert ML, Lund ML, Henriksen JP, Nielsen ML, Eriksen CS, et al. Effect of an in-hospital multifaceted clinical pharmacist intervention on the risk of readmission: a randomized clinical trial. JAMA Intern Med. 2018; 178:375–82.
- Komiya H, Umegaki H, Asai A, Kanda S, Maeda K, Shimojima T, et al. Factors associated with polypharmacy in elderly home-care patients. Geriatr Gerontol Int. 2018;18:33–41.
- 25. Hanlon JT, Schmader KE, Ruby CM, Weinberger M. Suboptimal prescribing in older inpatients and outpatients. J Am Geriatr Soc. 2001;49:200–9.

## **Publisher's Note**

Springer Nature remains neutral with regard to jurisdictional claims in published maps and institutional affiliations.

#### Ready to submit your research? Choose BMC and benefit from:

- fast, convenient online submission
- thorough peer review by experienced researchers in your field
- rapid publication on acceptance
- support for research data, including large and complex data types
- gold Open Access which fosters wider collaboration and increased citations
- maximum visibility for your research: over 100M website views per year

#### At BMC, research is always in progress.

Learn more biomedcentral.com/submissions

